



OSA 3350 ePRC+

Optical cesium atomic clock with excellent frequency stability

An increasing number of networks and applications need to be precisely synchronized. Inaccurate timing can cause poor performance or even outages of complete systems. While GNSS provides excellent accuracy, satellite-based timing suffers from vulnerabilities such as jamming and spoofing and so cannot be relied on as the only synchronization technology. With their high levels of accuracy and outstanding availability, atomic clocks provide the ideal backup for GNSS.

Our OSA 3350 is the first commercial optical cesium atomic clock specifically designed for ePRC application that require excellent holdover . It enables highly stable synchronization over an extended lifetime. Thanks to its advanced optical cesium technology, it provides much higher accuracy, longer lifetime and a more robust design than legacy magnetic cesium clocks. With an outstanding frequency stability better than ePRC G.811.1 specification, our OSA 3350 enables the deployment of ePRTC solutions, which outperform even the most stringent recommendations. What's more, complementing satellite-based synchronization solutions with ultra-stable atomic clocks ensures the highest levels of availability. Combined with a highly scalable grandmaster, such as our OSA 5430 or 5440 series, our OSA 3350 enables a market-leading G.8272.1-compliant ePRTC solution with improved holdover, resolving GNSS dependency for 4G and 5G networks.



Your benefits

Ultra-high stability and long lifetime

Higher frequency stability and two times longer lifetime compared to legacy magnetic cesium atomic clocks

Onique innovation

First commercial ePRC+ product utilizing optical technology for highly efficient utilization of cesium atoms

Compact design

Compact and robust design for applications in the cloud, core networks and on enterprise sites

Technology leadership

Only company has proven, long-standing expertise in both synchronization and optical solutions

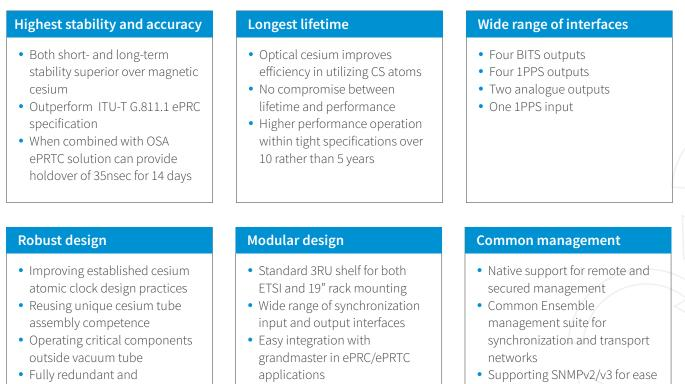
RoHS compliant

Fully compliant with latest RoHS standards for highest levels of environmental sustainability

Remote and secured management

Remote and secured management using SNMPv3 fully supported by ADVA Ensemble Controller management system

High-level technical specifications



Applications in your network

hotswapable PSUs

ePRC and ePRTC for communication and cloud service providers, power utilities, enterprises and governments

- Highly accurate and stable frequency source as per PRC G811 / ePRC G811.1
- ePRC+/ePRTC+ solutions for communication networks, in combination with satellite-based timing and grandmasters
- Replacement of magnetic cesium clocks for higher accuracy and longer lifetime
- Highly stable back-up to GNSS in cloud data centers and with power utilities
- Cloud service providers, enterprises as well as governments and defense organisations benefit from highest precision and an extended lifetime



For more information please visit us at www.adva.com © 06 / 2020 ADVA Optical Networking. All rights reserved.

Product specifications are subject to change without notice or obligation.

<u> AOSCILLOQUARTZ</u>

of integration into third-party

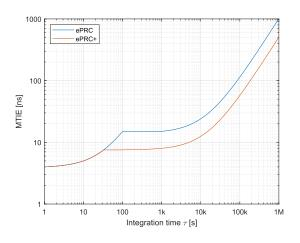
NMS

Frequency accuracy and settability

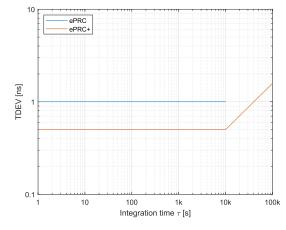
- Frequency accuracy at factory ≤ +/- 1x10⁻¹²
- Frequency reproducibility after power cycle ≤ +/- 1x10⁻¹²
- Frequency settability resolution: +/-1x10⁻¹⁵
- Frequency settability range: +/- 1x10⁻⁹

Stability of frequency outputs outperforming ITU-T

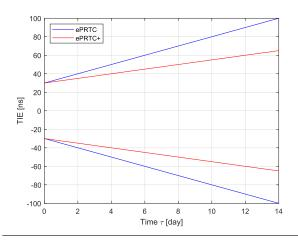
- The OSA 3350 ePRC+ is exceeding the G.811.1 ePRC specification and when combined with OSA ePRTC solution can provide holdover of up to 35nsec over 14 days vs the 70nsec specified in G.8272.1 ePRTC.
- G.811.1 MTIE ePRC vs OSA ePRC+:



• G.811.1 TDEV ePRC vs OSA ePRC+ :



• G.8272.1 ePRTC holdover vs OSA ePRTC+ holdover



Product specifications are subject to change without notice or obligation.

Warm-up time

• 60 minutes @ 25°C

Telecom BITS outputs

- Number of BITS outputs: 4
- Signal shape compliant with ITU-T G.703
- Signal type: E1
- Code type: HDB3
- Frame type: CAS with CRC4
- SSM support
- Connectors:
 - - 2 x BNC for 2.048MHz
- - 2 x RJ-48 for E1
- Impedance:
 - 120 Ω for RJ-48
 - 75Ω for BNC

Analog frequency outputs

- Number of analog outputs: 2
- Frequency: 5MHz and 10MHz
- Signal format: sine wave
- Connector: BNC
- Load impedance: 50Ω +/- 5%
- Amplitude: >10dBm min., 13dBm typical
- Harmonics: ≤ -40dBc
- Non harmonics (spurious) ≤ -70dBc

| SBB Phase noise | 5 MHz | 10MHz output |
|-----------------|-------------|--------------|
| 1Hz | -95 dBc/Hz | -90 dBc/Hz |
| 10Hz | -125 dBc/Hz | -120 dBc/Hz |
| 100Hz | -140 dBc/Hz | -135 dBc/Hz |
| 1.000Hz | -150 dBc/Hz | -145 dBc/Hz |
| 10.000Hz | -150 dBc/Hz | -145 dBc/Hz |
| 100.000Hz | -150 dBc/Hz | -145 dBc/Hz |



Digital frequency outputs

- Number of digital frequency outputs: 1
- Signal format: square wave
- Frequency: 2.048MHz
- Connector: SMA
- Amplitude: < 2.5VPP @ 50Ω load

Timing digital outputs 1PPS

- Number of 1PPS outputs: 4
- Frequency: 1 Hz
- Connector: BNC/F
- Signal format: square LVCMOS
- Load impedance: 50Ω
- Amplitude: 2.5 Vpp with 50Ω load
- Jitter ≤1ns RMS
- Rising edge ≤5ns (10% to 90%)
- Output shape square
- Output timing signal significant slope: positive
- Pulse width: 20 µs

Timing synchronization input 1PPS

- Number of 1PPS input: 1
- Frequency: 1Hz
- Connector: BNC/F
- Signal format: square LVCMOS
- Load impedance: 50Ω or $1M\Omega$ (programmable)
- Amplitude: min. 2.5V; max. 5V
- Pulse width: 100ns-100µs
- Input timing signal significant slope: positive or negative (programmable)

Synchronisation of 1PPS timing outputs

- Synchronisation range: +/- 500µs
- One shot external sync resolution (sync on 1PPS Input) ≤ ± 10 ns
- Manual phase adjustment of 1PPS outputs
- 4 outputs adjustable independently
- Resolution of manual adjustment: 1 ns

Power supply and battery option

- Number of power supply modules: 2
- Fully redundant power blocks
- Hot swappable
- Automatic switching
- Option 1
 - AC 110-240V, C15 connector
 - Range 88V up to 264V
 - range 45Hz up to 65Hz
- Option 2
 - DC +24V (range 18V up to 30V)

• Option 3

- DC-48V (accepted range -36V up to -72V)
- Power consumption steady state @ 25°C ≤60W
- Power consumption at warm-up ≤90W

Environment

- Operating temperature: 10°C +50°C
- Non-operating temperature: -40°C -+70°C
- Operating relative humidity: 10% 90% non condensing
- Operating DC magnetic field: 0 Gauss to 2 Gauss any direction
- Stationary use at weatherprotected locations (operating): EN 300 019-1-3, class 3.2
- Transportation: EN 300 019-1-2, class 2.2
- Storage: EN 300 019-1-1, class 1.1
- Altitude: 0 15,000 m
- Safety: IEC 62368-1
- EMC&ESD: EN 50081-1, EN 50082-1, IEC 801 parts 2,3,4,5,6
- CE compliant
 - Full RoHS compliant

Mechanical

- Table top or rack mountable 19"
- Width/with rack ears: 450mm/482.6mm
- Depth: 510mm
- Height: 132mm
- Weight: 20kg

Management features

Status LED

- 3x (ALARM-STATUS-POWER)
- On the front panel (Management card)

Alarm relay

- Alarm relay: 3
- Maximum rating: U= 50 VDC, I = 250 mA
- connector: SUB-D 9/F
- On the front panel (management card)

Local management port

- RS-232C
- Connector: SUB-D9/M
- Port Configuration: Baudrate 115200 bps
- Port Configuration: 8 databits, 1 StopBit
- Port Configuration: No Parity, No Handshake
- Management commands: CLI
- Management software: Windows GUI

Remote management port

- Remote management port: Ethernet TCP-IP
- Connector: RJ45
- Management commands: SNMPv2/v3 (including authentication and encryption)
- Management software : Ensemble Controller, Ensemble Sync Director

Product specifications are subject to change without notice or obligation.

